
Parts & Service Catalogue

Saskatchewan & Manitoba 2025



Did you know?

We specialize in servicing **Hatz Diesel engines.**

You can bring your auger to us for in-house repair, service, and warranty.



SGI Authorized Commercial Trailer Safety Inspection Station

(NOTE: NON-AIR BRAKE TRAILERS)

We repair, service, and warranty everything we sell.

SEE US FOR:

- Welding
- > Wiring
- ➤ Brakes
- Deck Installs
- Deck Repairs
- Suspension Repairs
- ➤ Tire Change / Repair
- ➤ Bearing Services
- ➤ Custom Fabrication
- ➤ Wheel Alignment
- ➤ Enclosed Trailer Body Repairs
- After-Market Accessory Installs
- Small Engine Repair
- ➤ Ag Maintenance & Repair
- Trailer Rentals

Call your nearest Flaman

to book a service appointment.

TRAILER PARTS



Bearing Kits

Keep your trailer running smoothly with preventative maintenance. 2,000 – 10,000 LB CAPACITY



Brake Assemblies

Save time and money with a complete brake assembly. 2,000 – 10,000 LB CAPACITY



Brakes Drums

For many makes and models of trailers.

2,000 - 10,000 LB CAPACITY



Couplers

Huge selection of couplers, various types.



Torflex Axles

Special Order Only

Reduces vibration and dampens bumps.

FROM 2,000 LB CAPACITY



Spring Axles

Special Order Only

Cost efficient and easy to replace. FROM 2,000 LB CAPACITY



Suspension Parts

We carry a full line of suspension parts: shackles, springs, and more.

Tires

If your trailer needs some new rubber, we have a variety of bias ply and radial tires and rims for you to choose from.

Rims available in white and black



TRAILER ACCESSORIES



Coupler Lock

Keep your trailer safe from theft. Fits 1 7/8", 2", and 2 5/16" couplers.

TRI-UMAX50D



Wheel Lock

Lock your wheel to prevent theft. It's security for: trailers, cars, trucks, and boats.

TRI-TCL75



D-Rings

Various types of D-rings available, such as swivel, recessed, or weld-on.

RDR801



E-Track

Makes a great adjustable hook up point. Gives you more options for tie downs.

48117-25-120



Super Clamp Tie Down

A more versatile way to lock your skis down during transport. Quick, easy, and secure.

1000 5C-FRONT



Low Pro Grip Glides

Get extra traction and help keep your snowmobile straight when loading. (20' total)

13383



Super Glides

Protect the trailer deck from ski carbides and guide your sled when loading.

3000 SUP-II-PRO



Lights

Many makes and models.



Replacement jacks available for any make and model.

2,000 - 10,000 LB CAPACITY



Balls & Ball Mounts

2" to 10" available to fit any trailer. 6,000-12,000 LB CAPACITY



Incandescent and LED Lights

Low power and high efficiency. Many makes and models.

Various 5th Wheel and Gooseneck Hitch options are available







TOWING & TIE-DOWNS



2" Ratchet Straps

2" x 20' HWG100220 2" x 27' HWG100227



2" Ratchet Straps with J Hook

2" x 20' HWG100221 2" x 27' HWG100228



2" Strap with **Flat Hook**

2" x 20' 220FHR 2" x 30' 230FHR



4" Flat Hook Ratchet

4" 4FHR



Magnetic Tow Lights

Comes with carrying case and a 30' cord

LED heavy duty 7' span between two lights HD30CC-SQ-7B



4" Strap with Flat Hook

4" x 20' 420FHS 4" x 30' 430FHS 4" x 40' 440FHS



4" Strap with O Ring

4" x 20' 420DRS 4" x 30' 430DRS 4" x 40' 440DRS



O Ring & Chain

4" x 20' 420DRSCH 4" x 30' 430DRSCH 4" x 40' 440DRSCH



Ratchet Load Binder

Heavy Duty

3/8" CFT H5125-0658



3/8" Load Binder

64.111.011

Load Binder Lock

64.100.004



Ratchet Load Binder

5/16" - 3/8" HWF220032



Rig-it Recovery System

Fits any 2" Receiver 19,000 lb load strength TS270 X 20'



John Deere Tow Bars

20 Series HWF220620 30 Series HWF220630 R Series HWF220640

R Series with Weight Bar JD-R-WEIGHT BAR





No more hassle with broken wirina!



Wireless Trailer Light Kit

NSTK28



2-Ply Tow Straps w/ Rings

6" x 30'	120,000 lbs	TT60030
6" x 50'	120,000 lbs	TT60050
8" x 30'	160,000 lbs	TT80030
8" x 50'	160,000 lbs	TT80050
10" x 30'	200,000 lbs	TT100030
10" x 50'	200,000 lbs	TT100050
12" x 30'	240,000 lbs	TT120030
12" x 50'	240,000 lbs	TT120050

4-Ply Tow Straps

8" x 30'	280,000 lbs	TS80030-4PLY
8" x 50'	280,000 lbs	TS80050-4PLY
10" x 30'	350,000 lbs	TS100030-4PLY
10" x 50'	350,000 lbs	TS100050-4PLY
12" x 30'	420,000 lbs	TS120030-4PLY
12" x 50'	420,000 lbs	TS100050-4PLY



2-Ply Tow Straps

2" x 20'	30,000 lb	TS-02X20-2PLYFE-GN
2" x 30'	30,000 lb	TS-02X30-2PLYFE-GN
3" x 30'	45,000 lb	TS-03X30-2PLYFE-YL
3" x 50'	45,000 lb	TS-03X50-2PLYFE-YL
4" x 30'	60,000 lb	TS-04X30-2PLYFE-GY
4" x 50'	60,000 lb	TS-04X50-2PLYFE-GY
5" x 30'	75,000 lb	TS-05X30-2PLYFE-RD
5" x 50'	75,000 lb	TS-05X50-2PLYFE-RD
6" x 30'	90,000 lb	TS-06X30-2PLYFE-BN
6" x 50'	90,000 lb	TS-06X50-2PLYFE-BN
8" x 30'	120,000 lb	TS-08X30-2PLYFE-BL
8" x 50'	120,000 lb	TS-08X50-2PLYFE-BL



Nylon Tow Rope

1" x 30'	40,000 lbs	TR130RE
1" X 50'	40,000 lbs	TR150RE
1 1/4" x 30'	80,000 lbs	TR11/430RE
1 1/2" x 30'	120,000 lbs	TR11/230RE
1 1/2" x 50'	120,000 lbs	TR11/250RE
1 3/4" x 30'	160,000 lbs	TR13/450RE
1 3/4" x 50'	160,000 lbs	TR13/450RE
2" x 30'	200,000 lbs	TR230RE
2" x 50'	200,000 lbs	TR250RE
2 1/2" x 50'	240,000 lbs	TR21/250RE



5/8"	35.750 lbs	3 1/4 T	SPAS5/8
3/4"	52,250 lbs	4 3/4 T	SPAS3/4
1"	90,750 lbs	8 1/2 T	SPAS1
1 1/4"	132,000 lbs	12 T	SPAS11/4
1 1/2"	187,000 lbs	17 T	SPAS11/2
1 3/4"	275,000 lbs	25 T	SPAS13/4
2"	385,000 lbs	35 T	SPAS2
2 1/2"	605,000 lbs	55T	SPAS21/2



Braided Tow Ropes

Limited Quantities

40 mm x 50'	56,000 lb	160 HP	HWF210450
50 mm x 30'	85,000 lb	250 HP	HWF210530
50 mm x 50'	85,000 lb	250 HP	HWF210550



Chains Assemblies

G70 Chain with Grab Hooks

64.016.516 5/16 x 16' 64.016.038 3/8 x 16'

Chains Per Foot

64.100.516 5/16 G70 64.100.038 3/8 G70 64.100.050 1/2 G70



Clevis Slip Hook

64.100.006 1/4" G70 64.100.007 5/16" G70 64.100.008 3/8" G70 64.100.013 1/2" ^70



Slip Hook w/ Latch

64.110.006 1/4 G70 64.110.007 5/16 G70 64.110.008 3/8 G70 64.110.009 1/2 G70



Grab Hook w/ Latch

64.111.009 1/4 G70 64.111.010 5/16 G70 64.111.011 3/8 G70 64.111.012 1/2 G70



Grab Hook

64.100.009 1/4 G70 64.100.010 5/16 G70 64.100.011 3/8 G70 64.100.014 1/2 G70

GRAB & GO KITS Help minimize downtime with the small things.



AG GRAB & GO KIT

Our agriculture-focused Flaman Grab & Go kit is stocked with over 6000 pieces of critical hardware, so you won't be caught without the bits and pieces you need in the field.

HARDWARE

- C23 INTERNAL & EXTERNAL SNAP RINGS SAE
- INTERNAL SNAP RINGS METRIC
- EXTERNAL SNAP RINGS METRIC
- C26 EXTERNAL E-CLIPS METRIC
- C27 ROLL PINS SAE
- **ROLL PINS METRIC**
- C29 STAINLESS STEEL HOSE CLAMPS
- C31 COPPER WASHERS SAE
- C32 WIRE ROPE CLIPS & SHACKLES
- C33 COMPRESSION & EXTENSION SPRINGS
- C36 WOODRUFF KEYS METRIC
- C37 HNBR O-RINGS SAE / METRIC
- C40 GREASE FITTINGS METRIC
- C41 GREASE FITTINGS SAE
- C67 KEYSTOCK SAE
- C77 NITRILE O-RINGS METRIC
- C78 NITRILE O-RINGS SAE

ELECTRICAL

- INSULATED RUBBER CLAMPS
- RUBBER GROMMETS
- **ELECTRICAL WIRE CONNECTORS TWIST ON**
- WIRE TERMINAL & CRIMPER
- **BLACK HEAT SHRINK TUBES**
- AUTOMOTIVE FUSES ATO/MINI/MAXI/BOSCH
- **AUTOMOTIVE BULBS 12V**

FARM PINS

- A1 CLEVIS PINS SAE
- UNIVERSAL CLEVIS PINS SAE
- **COTTER PINS METRIC**
- A4 LARGE COTTER PINS METRIC
- A6 HAIR PINS SAE
- A74 LYNCH PINS SAE
- A75 SQUARE PTO LOCK PINS SAE
- A76 ROUND PTO LOCK PINS SAE

FASTENERS

- B8 HEX HEAD SET SCREWS METRIC
- B9 HEX HEAD SET SCREWS SAE
- B10 HEX HEAD CAP SCREWS SAE
- B11 HEX HEAD CAP SCREWS METRIC
- B15 NUTS, BOLTS & WASHERS METRIC
- B16 NUTS, BOLTS, & WASHERS SAE
- B17 NYLON LOCK NUTS METRIC

B18 NYLON LOCK NUTS - SAE

TRAILER GRAB & GO KITS

Flaman has three Trailer Grab & Go kits, packed full of hardware from BE and Flaman to keep you on the move.



LIGHT DUTY GRAB & GO KIT

D55 - AUTOMOTIVE FUSES - ATO/MINI/MAXI/BOSCH

D48 - WIRE TERMINAL & CRIMPER

A75 - LYNCH PINS - SAE

A6 - HAIR PINS - SAE LUG WRENCH

GLOVES.

TIRE PRESSURE GAUGE

BURBER WHEEL CHOCK

2" X 30' WIRE HOOK RATCHET & STRAP

1" X 15' VINYL "S" HOOK RATCHET & STRAP RV TESTER

FLAT 4 TESTER

5/8" RECEIVER PIN, FOR 2" - 2 1/2"



STANDARD DUTY GRAB & GO KIT

D55 - AUTOMOTIVE FUSES - ATO/MINI/MAXI/BOSCH

D48 - WIRE TERMINAL & CRIMPER

A75 - LYNCH PINS - SAE

A6 - HAIR PINS - SAE

LUG WRENCH

GLOVES.

TIRE PRESSURE GAUGE

BURBER WHEEL CHOCK

2" X 30' WIRE HOOK RATCHET & STRAP

1" X 15' VINYL "S" HOOK RATCHET & STRAP

RV TESTER

FLAT 4 TESTER

5/8" RECEIVER PIN FOR 2" - 2 1/2"



HEAVY DUTY GRAB & GO KIT

D55 - AUTOMOTIVE FUSES - ATO/MINI/MAXI/BOSCH

D48 - WIRE TERMINAL & CRIMPER

A75 - LYNCH PINS - SAE

A6 - HAIR PINS - SAE

LUG WRENCH

GLOVES

TIRE PRESSURE GAUGE

RUBBER WHEEL CHOCK

4" X 27' STRAP WITH FLAT HOOK & RATCHET

3/8" X 16' G70 CHAIN WITH GRAB HOOKS

5/16" - 3/8" LEVER LOAD BINDER RV TESTER


LOAD BINDER LOCK

5/8" RECEIVER PIN, FOR 2" - 2 1/2"

MASSLOAD AXLE PAD SCALE

Accurate portable weighing during seeding and harvest

SAVE MONEY



EASY TO SET-UP, EASY TO USE


Weigh your B Train in 90 seconds!

- > Easy to mount with 6" low profile platform
- > Can be used on gravel surfaces
- > Fully automatic Single operator system
- > Fork lift portable for use in multiple locations
- ➤ Made for temperature extremes -40° to +80°
- > Rugged Canadian made 26" super duty load cells
- 2 year load warranty / 4 year frame warranty

Wireless or remote solar power display options are available

ALL WEATHER DISPLAY





Handle all your large tire changes the easy way!



Attaches to a front-end loader or forklift.

GAT-WW2500



HIGH CLEARANCE SPRAYER JACK

In combination with the Wheel Wrangler quickly make tire changes.

12,000 lb load multiple height adjustments. GAT-JH3900








HWF100020

INVENTORY CLEAROUT





LIFT-EZ HYDRAULIC IMPLEMENT HITCH JACK

4,000 max capacity

THE HANDLER

From 15 imp gal to 196 gal 2" to 3" models

Easily batch mix dry or liquid chemical

Load directly from bulk containers with double venturi system

Direct induction system avoids waste and spillage



1

Weatherproof, UV resistant black hose throughout.



Dedicated, venturi powered bulk suction line.



Exclusive double venturi for easy emptying of bulk containers.



3" seamless Handler bypass offers the highest volume bypass flow



Fresh water rinse line for equipment cleanup and line rinsing.

HANDLER I - 2"

15 US gal 30830

HANDLER II

2" - 42 US gal 30831

2" - 42 US gal with 5.5 Pump 30832 Special Order

3" - 42 US gal 30835 Special Order

3" - 42 US gal with 6.5 Pump 30836 Special Order

HANDLER III

2" - 70 US gal 30838 Special Order

2" - 70 US gal with 5.5 Pump 30839 Special Order

3" - 70 US gal 30842

3" - 70 US gal with 6.5 Pump 30845

3" HD - 70 US gal 30843

3" HD - 70 US gal with 13 Pump 30844

UPGRADED FEATURES

- ➤ Bolted fitting in the bottom of the tank for improved drainage.
- Possibility of leaks are reduced by the removal of threaded fittings on all wash, rinse, and agitation lines.
- ➤ Increase in the size of the wash line connections from 3/4" to 1".



HANDLER I – 2" 15 imp gal NO VENTURI



ANTI FOAM AGENT HWF100090



TANK CLEANER HWF100092

HANDLER IV

3" - 230 US gal 30850 Special Order

3" - 230 US gal with 6.5 HP Pump 30849

3" - 230 US gal with 13 HP Pump 30847

Handler II and III come with venturi and recirculation kit.

CHEMBINE



CHEMBINE HOT TANK 1680 US GAL

CHEMBINE CHEMICAL MIXER Incorporates all the features of a typical chemical mixer while dramatically improving the following areas:

New knife design empties jugs with speed

- > Increased agitation
- > Rotary rinse and drain
- Improved ergonomics and better stability
- Optional 6.5 HP or 13HP pump available

CHEMBINE HOT TANK

CHEMBINE MIXER

75 US GAL

Reduce downtime by mixing your entire chemical ahead of time

- > Simple Operation with two 3-way valves to control all functions. Adds maximum speed and efficiency to your operation.
- There are four agitators at the bottom of the tank that agitate and mix the tank.
- There are two rotary rinse nozzles on the top of the tank that can be used to rinse the tank or mitigate foaming issues.

SPRAYERS

We have a wide range of sprayers for all your chemical spraying needs.



60 US GAL

FIELD BOSS XSTREAM SFB060FG290EX

100 US GAL

3PT SPRAYER WITH PTO SL100FG8GR

20' STEEL BOOM ASBS20SS

30' STEEL BOOM

EXTENSION KIT ASBS30XKIT



25 GAL WORKHORSE ATV SPRAYER

WORKHORSE

25 gal Tow Behind Sprayer LG25DTS

25 gal ATV Boomless Nozzle ATV25BI

25 gal ATV Sprayer Nozzle

40 gal Tow Behind Sprayer LG425DTS

60 gal Tow Behind Sprayer LG657DTS

60 gal Utility Skid Mount HWG110171

60 gal 3 Point Hitch

BE AGRIEASE

2 L Hand Sprayer 90.704.002

6 L Hand Sprayer 90.704.006

8 L Hand Sprayer 90.703.008

9 L 12v Pull Sprayer 90.709.014

16 L Lithium Ion Backpack Pull Type 90.709.016

16 L Portable Sprayer 90.710.016

16 L Backpack Sprayer 90.704.016

CHEM PUMPS



AG RUNNER CHEM PUMP

W/ SURE FLO METER SF-1100-PTS



DURA-PUMP AUTO BATCH

DPABS-4312V

The Dura Pump will pump up to 55 litres per minute.



DURA-PUMP EASY CADDY

COMES W/ DURA METER DPEM-4312V



DP-3000V DP-3000V



DURA METER W/ AUTO BATCH

12V (VITON) DP-3000V DPAB-12V

ENGINES

POWEREASE ENGINES

225cc 85.570.070 / Manual Start 420cc 85.570.150 / Manual Start 420cc 85.575.152 / Electric Start

HONDA ENGINES

GX200 GX200UTQX6 Manual Start **GX270** GX270UQAE6 Electric Start **GX270** GX270UTQA6 Manual Start GX390 GX390UQAE6 Electric Start GX390 GX390UQAM6 Manual Start GX630 GX630RH07B3/MUF0508R Electric Start with Muffler

GX690 GX690RHTXF/MUF8R Electric Start with Muffler

Contact us about diesel engines for your auger or conveyor



ENGINE COVERS SMALL 13301 I ARGF 13304



POWEREASE 420CC

GX270UQAE6

VANGUARD **CERTIFIED**



GX 390 HONDA GX390UQAE6

ELECTRIC STICK ON **HEATER**

For conveyor and auger engines. 000 78658935075



Pacer Pump -Polypropylene pump with excellent durability, strength, and resistance to chemicals.

High Volume Pump

Honda 2" POLY PUMP

6.5 HP - 154 GPM

NP-2065HR PP77003-P with protec seal! WAP000057 with Powerease



Honda 3" POLY PUMP

6.5 HP - 265 GPM

NP-3065HR

PP77006-P with protec seal! WAP000067 with Powerease

Cast aluminum pump for heavy duty applications.

Water or full trash available up to 1" solids.

Honda 4" WATER PUMP

13 HP - 580 GPM WP4013H



Honda 4" FULL TRASH PUMP

13 HP - 580 GPM TP-4013HM



BE PUMPS

1" 2.5 HP - 42 GPM WP-1020R 2" 7 HP - 158 GPM WP-2070S

3" 7 HP - 264 GPM WP-3070S

Comes with a five year warranty



1" HONDA BE PUMP

33 GPM WP-1015HT

HONDA 2" WATER PUMP

6.5 HP - 158 GPM WP-2065HL

HONDA 3" WATER PUMP

6.5 HP - 264 GPM WP-3065HI



3" HYPRO PUMP 3" HYPRO PUMP

Honda GX390 with Electric Start

13 HP - 440 GPM 54 PSI 125' total head

25' max suction lift

WAP000197

Powerease with Electric Start

15 HP - 440 GPM 54 PSI 125' total head

25' max suction lift

WAP000199





2" WAP100462

3" WAP100463 4" WAP100464

Air Seeder Suction Hose

1", 1¼", 1½", 2", 2½", 3"

5" & 6" available for custom order



EPDM Hose

1", 1 ¼", 2", 2 ½", 3", and 4"





FITTINGS

We have a Huge Selection of Plastic & Aluminum Fittings



BANJO MANIFOLD FITTINGS 3/4" TO 3"



BANJO CAM LOCKS 3/4" TO 3"



BALL VALVES 3/4" TO 3"



ELBOWS 3/4" TO 3"



FITTINGS 3/4" TO 3"



Y STRAINER 3/4" TO 3"



5', 8' & 10' HORIZONTAL BURIAL TANK

Single and double compartment 1,000 gal up to 34,000 gal

Extensions Available



All tanks come with built in 36" riser

Additional risers available upon request

HOLDING & PUMPOUT BALL TANKS

Holding 750 and 1,100 gal Pumpout 750 and 1,000 gal



Aluminum Shovels

Aluminum grain shovels Fiberglass handle 48 INCH 511171



Steel Shovels

Fiberglass handle

Round 48 INCH 81518 **Square** 48 INCH 82519



Lay Flat Discharge Hose

1, 2, 3, 4 & 6 inch

1" - 300' ROLL PVCBLUE-100

11/2" - 300' ROLL PVCBLUE-150

2" - 300' ROLL PVCBLUE-200

3" - 300' ROLL PVCBLUE-300

4" - 300' ROLL PVCBLUE-400

6" - 300' ROLL PVCBLUE-600

Blue PVC DC Hose with Camlocks

2" - 50' ROLL PVCBLUE-200X50

2" - 100' ROLL PVCBLUE-200X100

3" - 50' ROLL PVCBLUE-300X50

3" - 100' ROLL PVCBLUE-300X100

4" - 50' ROLL PVCBLUE-400X50

4" - 100' ROLL PVCBLUE-400X100

6" - 100' ROLL PVCBLUE-600X100

CLASSIC SEED TREATER

35 L TANK

Mounts in minutes 492363



WATER & STORAGE TANKS



UPRIGHT TANK

25 IMP GAL

○ VT0025 19"D X 30"H

50 IMP GAL

○ VT0050 29"D X 29"H

150 IMP GAL

○ WTR-HOUSTNK-150 29"D X 66"H

200 IMP GAL

○ 60013-4 29"W X 51"H X 48"L

310 IMP GAL

○ 60014-3 WHITE 29"W X 75"H X 48"L

500 IMP GAL

○ 41061 48"D X 84"H

750 IMP GAL

○ 41065 48"D X 116"H



LOBE TANKS

Narrow enough to fit through most doorways

600 IMP GAL

○ 60152-2 WHITE 30"W X 78"H X 97"L



SMALL LEG TANK

35 IMP GAL

O HL0030-20 19"D X 22"H X 30"L

55 IMP GAL

○ 40087 24"D X 43"L

100 IMP GAL

○ 41941 23"D X 33"L



LEG TANKS

300 IMP GAL

SPECIAL ORDER

● 42366 38" D X 78" L ○ 41430 38" D X 78" L

500 IMP GAL SPECIAL ORDER

● 43005 49"D X 83"L ○ 41393 49"D X 83"L



HIPPO LEG TANK

950 IMP GAL

● 44922 74"W X 48"H X 105"L ○ 44921 74"W X 48"H X 105"L



TRANSPORT TANK

1075 IMP GAL

○ 44929 84"W X 36"H X 126"L

● WAT001076 84"W X 36"H X 126"L

1325 IMP GAL

○ 45787 84"W X 42"H X 136"L

● 45310 84"W X 42"H X 136"L

2100 IMP GAL

● 44799 90"W X 51"H X 157"L

○ 44952 90"W X 51"H X 157"L



LOW PROFILE

160 IMP GAL

○ TNKMULTI160 47"W X 16"H X 81"L

230 IMP GAL

○ TNKMULTI230 47"W X 21"H X 81"L

420 IMP GAL

○ 60020-4 WHITE 56"W X 32"H X 72"L

600 IMP GAL

○ 60136-2 WHITE 78"W X 34"H X 91"L

875 IMP GAL

○ 60149-2 WHITE 89"W X 31"H X 100"L



TURTLE TANK

185 IMP GAL

○ 41213 60"W X 28"H X 48"L

275 IMP GAL

40693

65"W X 32"H X 49"L

350 IMP GAL

○ 41227

65"W X 37"H X 49"L



LOW PROFILE WATER HAULING TANKS

Will fit in 6.6' truck box

300 IMP GAL

300IMP BLUE LEG TANK
 48"W X 40"H X 60"L

600 IMP GAL

600IMP BLUE LEG TANK 48"W X 49"H X 79"L



LOAF TANK

100 IMP GAL ○ 60011-2 WHITE

24"W X 29"H X 49"L

200 IMP GAL

○ 60012-3 WHITE 30"W X 37"H X 60"L

FERTILIZER TANKS

TRANSPORT FERTILIZER RATED TANKS



4500 US GAL

- THF02200CONFIG
 71"W X 72"H X 130"L
- THF04500C0NFIG95"W X 84"H X 179"L

GEN II



3180 US GAL ○ 92"W X 78"H X 144"L 2340 US GAL ○ 92"W X 62"H X 145"L



3180 US GAL ● 44509

92"W X 76"H X 145"L

4200 US GAL

• 45276 96"W X 84"H X 180"L



1350 IMP GAL

● 45811 80"W X 53"H X 126"L ○ 45810 80"W X 53"H X 126"L CONE BOTTOM VERTICAL FERTILIZER



Comes with two 3" bulk heads and built in tie downs

4400 US GAL

1339/26004-11

VERTICAL FERTILIZER



Comes with two 3" bulk heads and built in tie downs

3000 US GAL Enduraplas

● THV03000 / 100" D X 103" H

5000 US GAL Enduraplas

THV05000 / 120" D X 120" H

10,000 US GAL Enduraplas

■ THV10000 / 144" D X 178" H

VERTICAL FERTILIZER



Includes 2" to 3" bulk heads

2580 IMP GAL

71125-1 / 96" D X 111" H

4680 IMP GAL

● 71126-1 / 116" D X 130" H

8300 IMP GAL

● 71072-1 / 149"D X 163" H

VERTICAL FERTILIZER



1250 IMP GAL 15 lb rating, 3" bulk head

● 44624 / 87"D X 69"H ○ 44578 / 87"D X 69"H

1650 IMP GAL

60024-3 / 88"W X 103"L X 69"H

1750 IMP GAL

• 40093 / 87"D X 89"H



FREEFORM PORTABLE LIQUID STORAGE

WTT088030

- > 8880 US gal Double Cone Trailer
- 3" 6.5 HP Honda w/ Banjo Wet Seal Pump
- > (2) 4,440 US gal Tanks Rated at 20lbs SG
- Powder Coated Frame
- ➤ Lighting Package Comes Standard
- ➤ Plumbed with 3" Hose, Banjo Valves, and Cam-Lock Couplers
- > 2 5/16" Ball Hitch



MOBILE PRESSURE WASHER TRAILER

HWG134060

TRAILER

- ➤ 5 x 10 Trailer with 12" Sides
- ➤ 6.000 lb Axle
- ➤ LED Lights & Spare Tire

PRESSURE WASHER & TANK

- 4.0 GPM Pressure Washer
- ➤ 4000 PSI
- ➤ Honda GX390 13 HP with Electric Start
- > 330,000 BTU Diesel Burner
- > 300 gal Water Tank

HOSE ORGANIZERS



FEATURES

- Can withstand temperatures from -50°C to 100°C
- Tough polyethylene coating with molded-in colour. Won't crack or fade.
- Laser-etched numbers to help identify pairs, groups or bundles of hoses.
 Won't be marred by grease and dirt.
- East to clean. Use any soap or solvent.
- Install by hand. No tools needed for installation.

HOSE BOSS
Wraps up to 16 hoses

HOSE TAMER
Wraps up to 12 hoses

HOSE ORGANIZERS



MAINTENANCE FLUIDS

SPRAYER WINTERIZING FLUID

Flaman

- ➤ Burst protection down to -50°C
- > Economical anti-foam formula with seal protection
- Prevent freeze damage to the reservoir, lines, and tips of ground sprayer equipment
- > Ready-to-use, no dilution required
- Suitable for metal and plastic systems

10L 18.9L 205L 1040L



DIESEL EXHAUST FLUID

Catalys

- Helps reduce emissions while benefiting both the environment and your bottom line
- ➤ Contains 32.5% high-purity urea and 67.5% deionized water
- Suitable for equipment requiring API Certified DEF
- Meets the ISO 22241 standard for quality



9.46L Jug 208L Drum 1040L Tote



CITRUS HAND CLEANER 4L W/ PUMP

1710075-4CS



PRESSURE WASHER SOAP 18.9L PAIL 1710050-18.9

2-STROKE FUEL OIL Keeping your ice auger running smoothly.

Quality 2-stroke oil 946 ML GP2-01 3.79 L GP2-02 19.9 L GP2-05



4-STROKE FUEL OIL For 4-stroke powered machines such as lawn mowers.

Quality 4-stroke oil 946 ML GP4-01 3.79 L GP4-02 19.9 L GP4-05

ASK US ABOUT OUR REFUNDABLE DEPOSITS

250 GAL PRESSURE WASHER SKID

Get more features and more gallons per square foot in one complete but compact pressure wash unit. It all fits in the back of your truck box—with room to close the tailgate.



- ➤ 225 imp gal narrow tank 39L" x 47W" x 41H"
- 4 GPM Triplex Italian AR pump with 4000 PSI
- 333,000 BTU burner
- 100' locking hose reel with 50' of hose
- 36" spray wand with a full set of nozzles and soap tank
- 48" heavy 3/16" powder-coated steel skid
- Fork pockets







GX390 HONDA







ELECTRIC

PRESSURE WASHERS

ELECTRIC POWEREASE 2000 PSI 1.76 GPM P1915EN

GX200 *HONDA 330,000 BTU* 2700 PSI 2.7 GPM HW2765HG GX390 HONDA 390CC 4000 PSI 4.0 GPM x-4013HWPGENR

GX390 HONDA 330,000 BTU 389CC 4000 PSI 4.0 GPM HW4013HG

225CC POWEREASE 3100 PSI 2.5 GPM BE317RA

420CC *POWEREASE* 4000 PSI 4.0 GPM x-4015RWPGENR

GENERATORS & INVERTERS

A portable generator will provide recreational, job site, or limited home standby power.

We have gas generators from 3,800 to 12,500 watt and 2,800 to 10.500 watt inverter generators that provides stable, clean power for sensitive equipment.

4800 watt

GAS GENERATOR BE4800

2800 watt

GAS INVERTER BE2800I

11,000 watt

GAS GENERATOR BE-11000

GAS INVERTER BE4700ID

12,500 watt trifuel

GAS GENERATOR BE12500T

4700 watt duel fuel 10,500 watt trifuel

GAS INVERTER BE10500IT



12,500 WATT TRIFUEL GAS GENERATOR



2800 WATT GAS INVERTER

AIR COMPRESSORS

Maintenance free and ultra quiet

GX200 8 GAL

HONDA

5 GAL 2.5 HP 6.9 CFM @ 40PSI

AC255

30 GAL 3 HP 7 CFM @ 40 PSI

AC3230B





FROST FIGHTER

Diesel / Kerosene Heater 350.000 BTU IDF350



LB WHITE HEATERS

40 LPG Heater

40.000 BTU Regulator 3/8" x 15' hose Thermostat with 25' electric cord LB-PREMIER40

Diesel Kerosene Heaters

75.000 BTU LB-TRADESMANK75 125.000 BTU LB-TRADESMANK125 175.000 BTU LB-TRADESMANK175 210.000 BTU LB-TRADESMANK210

Diesel Kerosene Indirect Heater

230.000 BTU LB-FOREMAN2300IL



EXTENSION CORDS

Triple Outlet

100 foot PRO GLOW D17666100

Single Outlet

10' foot BLOCK HEATER CORD D19007602

25 foot PRO GLOW D17330025 **50 foot** PRO GLOW D17330050







12" Catch Cover

The tight fit keeps snow, dirt, and road salt out of your fish house when traveling over the toughest roads.

SLDICEHOLECV

Hole Sleeve

4" SLDHOLESLEEVE4 9" SLDHOLESLEEVE9 18" SLDHOLESLEEVE18

Safety Cover

This safety cover rests in the catch cover ring and prevents objects from falling into the holes.

SLDHOLESCREEN



Wood Stove

Exceptional heat with little fuel, made of 20 gauge steel.

SLDSTOVWOOKIT

Propane Stove 12,000 BTU

SLDSTOVPROKIT

Keep ice shavings off the floor.



Slush Bucket

Eliminates wet, slipperv fish house floors.

SLDSLUSHBKT

KOENDERS ICE FISHING SHACK

Molded sled bottom design, fits on the back of your truck with "U" bolts.

- One piece molded polyethylene design
- Vents, open and close
- Four pre-cut fishing holes with covers and seats.
- Opening window on door, lockable door



THE RATTLE SNAKE REEL



MULTI-FLEX ROD HOLDERS

KOENDERS SLEDS

We have a range of poly sleds for agricultural, industrial, and recreation use.

Other Sleds

Available



Trapper Sled

Enclosed hull protects your gear 24"H x 24"W x 76"L Lid can be a separate sled Optional musher bar attachment

Sled with lid & hitch SLD-TRAPPER-000 Musher bar SLD-SNOMUSHTRAP



Snow Tracker Sled

Capacity of 26 cu ft Lid can be a separate sled Optional musher bar attachment

Sled with lid & hitch SLD-SNOWTRK-000 Musher bar SLD-SNOMUSH-000



Hunter Sled

Available in 6' or 8' lengths Spring loaded hitch for extreme conditions 23" incline makes deep snow travel easy

6' length with hitch SLD-HUNTER0-006 8' length with hitch SLD-HUNTER0-008



Calf Sled with Leg Lock

Designed so the cow can see and smell her calf while it is safely in the sled.

20"D X 26"W X 56"L LEG CALF SLED



KOENDERS DOCKS

Aluminum won't splinter, rust, or rot.

Modular 4x10 sections Comes with agua deck panel top (5', 6', and 7' legs not included)

BTLDOCROLL20 4'x 20' roll in dock Two screw jacks Two standard 5' legs Two wheels

BTLDOCROLL2045 4' x 20' roll in dock Four screw jack legs

Four wheels

BTLDOCKDECK810WHL 8' x 10' platform

Four screw iack legs Four wheels

BTLDOCKFRM410L5

4'x 10' Aluminum dock and two standard 5' legs